### **Features**

- High-performance, Low-power AVR® 8-bit Microcontroller
- Advanced RISC Architecture
  - 133 Powerful Instructions Most Single Clock Cycle Execution
  - 32 x 8 General Purpose Working Registers + Peripheral Control Registers
  - Fully Static Operation
  - Up to 16 MIPS Throughput at 16 MHz
  - On-chip 2-cycle Multiplier
- High Endurance Non-volatile Memory segments
  - 128K Bytes of In-System Self-programmable Flash program memory
  - 4K Bytes EEPROM
  - 4K Bytes Internal SRAM
  - Write/Erase cycles: 10,000 Flash/100,000 EEPROM
  - Data retention: 20 years at 85°C/100 years at 25°C<sup>(1)</sup>
  - Optional Boot Code Section with Independent Lock Bits In-System Programming by On-chip Boot Program True Read-While-Write Operation
  - Up to 64K Bytes Optional External Memory Space
  - Programming Lock for Software Security
  - SPI Interface for In-System Programming
- JTAG (IEEE std. 1149.1 Compliant) Interface
  - Boundary-scan Capabilities According to the JTAG Standard
  - Extensive On-chip Debug Support
  - Programming of Flash, EEPROM, Fuses and Lock Bits through the JTAG Interface
- Peripheral Features
  - Two 8-bit Timer/Counters with Separate Prescalers and Compare Modes
  - Two Expanded 16-bit Timer/Counters with Separate Prescaler, Compare Mode and Capture Mode
  - Real Time Counter with Separate Oscillator
  - Two 8-bit PWM Channels
  - 6 PWM Channels with Programmable Resolution from 2 to 16 Bits
  - Output Compare Modulator
  - 8-channel, 10-bit ADC
    - 8 Single-ended Channels
    - 7 Differential Channels
    - 2 Differential Channels with Programmable Gain at 1x, 10x, or 200x
  - Byte-oriented Two-wire Serial Interface
  - Dual Programmable Serial USARTs
  - Master/Slave SPI Serial Interface
  - Programmable Watchdog Timer with On-chip Oscillator
  - On-chip Analog Comparator
- Special Microcontroller Features
  - Power-on Reset and Programmable Brown-out Detection
  - Internal Calibrated RC Oscillator
  - External and Internal Interrupt Sources
  - Six Sleep Modes: Idle, ADC Noise Reduction, Power-save, Power-down, Standby, and Extended Standby
  - Software Selectable Clock Frequency
  - ATmega103 Compatibility Mode Selected by a Fuse
  - Global Pull-up Disable
- I/O and Packages
  - 53 Programmable I/O Lines
  - 64-lead TQFP and 64-pad QFN/MLF
- Operating Voltages
  - 2.7 5.5V for ATmega128A
- Speed Grades
  - 0 16 MHz for ATmega128A



8-bit **AVR**® Microcontroller with 128K Bytes In-System Programmable Flash

ATmega128A

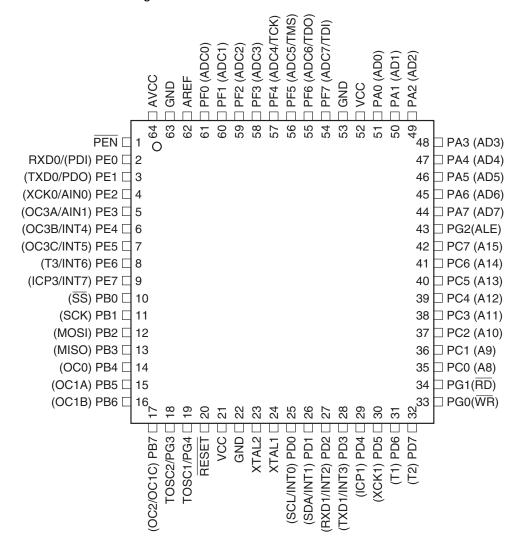
Summary



Rev. 8151DS-AVR-07/09

# 1. Pin Configurations

Figure 1-1. Pinout ATmega128A



Note: The Pinout figure applies to both TQFP and MLF packages. The bottom pad under the QFN/MLF package should be soldered to ground.

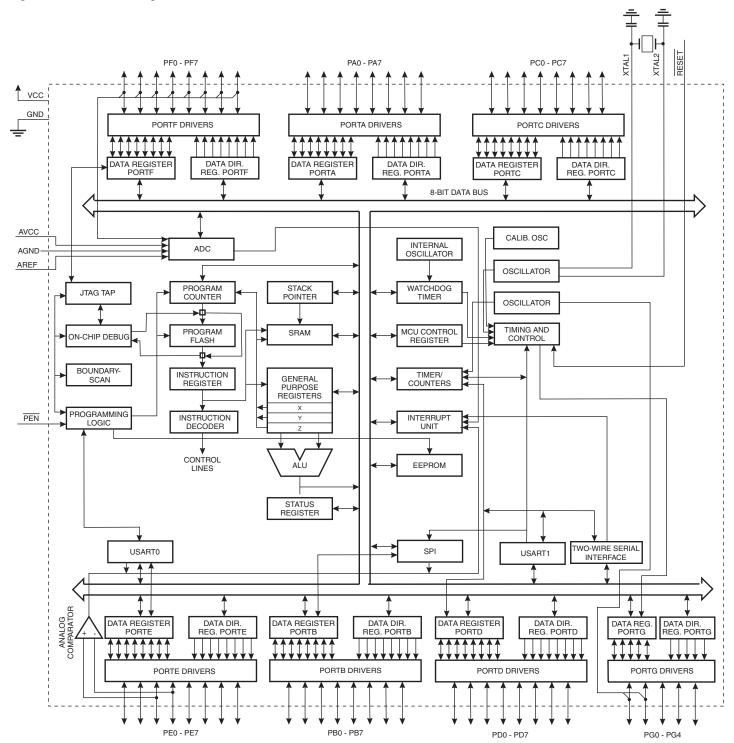
### 2. Overview

The ATmega128A is a low-power CMOS 8-bit microcontroller based on the AVR enhanced RISC architecture. By executing powerful instructions in a single clock cycle, the ATmega128A achieves throughputs approaching 1 MIPS per MHz allowing the system designer to optimize power consumption versus processing speed.



# 2.1 Block Diagram

Figure 2-1. Block Diagram





The AVR core combines a rich instruction set with 32 general purpose working registers. All the 32 registers are directly connected to the Arithmetic Logic Unit (ALU), allowing two independent registers to be accessed in one single instruction executed in one clock cycle. The resulting architecture is more code efficient while achieving throughputs up to ten times faster than conventional CISC microcontrollers.

The ATmega128A provides the following features: 128K bytes of In-System Programmable Flash with Read-While-Write capabilities, 4K bytes EEPROM, 4K bytes SRAM, 53 general purpose I/O lines, 32 general purpose working registers, Real Time Counter (RTC), four flexible Timer/Counters with compare modes and PWM, 2 USARTs, a byte oriented Two-wire Serial Interface, an 8-channel, 10-bit ADC with optional differential input stage with programmable gain, programmable Watchdog Timer with Internal Oscillator, an SPI serial port, IEEE std. 1149.1 compliant JTAG test interface, also used for accessing the On-chip Debug system and programming and six software selectable power saving modes. The Idle mode stops the CPU while allowing the SRAM, Timer/Counters, SPI port, and interrupt system to continue functioning. The Power-down mode saves the register contents but freezes the Oscillator, disabling all other chip functions until the next interrupt or Hardware Reset. In Power-save mode, the asynchronous timer continues to run, allowing the user to maintain a timer base while the rest of the device is sleeping. The ADC Noise Reduction mode stops the CPU and all I/O modules except Asynchronous Timer and ADC, to minimize switching noise during ADC conversions. In Standby mode, the Crystal/Resonator Oscillator is running while the rest of the device is sleeping. This allows very fast start-up combined with low power consumption. In Extended Standby mode, both the main Oscillator and the Asynchronous Timer continue to run.

The device is manufactured using Atmel's high-density nonvolatile memory technology. The Onchip ISP Flash allows the program memory to be reprogrammed in-system through an SPI serial interface, by a conventional nonvolatile memory programmer, or by an On-chip Boot program running on the AVR core. The boot program can use any interface to download the application program in the application Flash memory. Software in the Boot Flash section will continue to run while the Application Flash section is updated, providing true Read-While-Write operation. By combining an 8-bit RISC CPU with In-System Self-Programmable Flash on a monolithic chip, the Atmel ATmega128A is a powerful microcontroller that provides a highly flexible and cost effective solution to many embedded control applications.

The ATmega128A AVR is supported with a full suite of program and system development tools including: C compilers, macro assemblers, program debugger/simulators, in-circuit emulators, and evaluation kits.

# 2.2 ATmega103 and ATmega128A Compatibility

The ATmega128A is a highly complex microcontroller where the number of I/O locations supersedes the 64 I/O locations reserved in the AVR instruction set. To ensure backward compatibility with the ATmega103, all I/O locations present in ATmega103 have the same location in ATmega128A. Most additional I/O locations are added in an Extended I/O space starting from \$60 to \$FF, (i.e., in the ATmega103 internal RAM space). These locations can be reached by using LD/LDS/LDD and ST/STS/STD instructions only, not by using IN and OUT instructions. The relocation of the internal RAM space may still be a problem for ATmega103 users. Also, the increased number of interrupt vectors might be a problem if the code uses absolute addresses. To solve these problems, an ATmega103 compatibility mode can be selected by programming the fuse M103C. In this mode, none of the functions in the Extended I/O space are in use, so the internal RAM is located as in ATmega103. Also, the Extended Interrupt vectors are removed.



The ATmega128A is 100% pin compatible with ATmega103, and can replace the ATmega103 on current Printed Circuit Boards. The application note "Replacing ATmega103 by ATmega128A" describes what the user should be aware of replacing the ATmega103 by an ATmega128A.

### 2.2.1 ATmega103 Compatibility Mode

By programming the M103C fuse, the ATmega128 will be compatible with the ATmega103 regards to RAM, I/O pins and interrupt vectors as described above. However, some new features in ATmega128 are not available in this compatibility mode, these features are listed below:

- One USART instead of two, Asynchronous mode only. Only the eight least significant bits of the Baud Rate Register is available.
- One 16 bits Timer/Counter with two compare registers instead of two 16-bit Timer/Counters with three compare registers.
- Two-wire serial interface is not supported.
- Port C is output only.
- Port G serves alternate functions only (not a general I/O port).
- Port F serves as digital input only in addition to analog input to the ADC.
- Boot Loader capabilities is not supported.
- It is not possible to adjust the frequency of the internal calibrated RC Oscillator.
- The External Memory Interface can not release any Address pins for general I/O, neither configure different wait-states to different External Memory Address sections.
- In addition, there are some other minor differences to make it more compatible to ATmega103:
- Only EXTRF and PORF exists in MCUCSR.
- Timed sequence not required for Watchdog Time-out change.
- External Interrupt pins 3 0 serve as level interrupt only.
- USART has no FIFO buffer, so data overrun comes earlier.

Unused I/O bits in ATmega103 should be written to 0 to ensure same operation in ATmega128.

## 2.3 Pin Descriptions

### 2.3.1 VCC

Digital supply voltage.

### 2.3.2 GND

Ground.

# 2.3.3 Port A (PA7:PA0)

Port A is an 8-bit bi-directional I/O port with internal pull-up resistors (selected for each bit). The Port A output buffers have symmetrical drive characteristics with both high sink and source capability. As inputs, Port A pins that are externally pulled low will source current if the pull-up resistors are activated. The Port A pins are tri-stated when a reset condition becomes active, even if the clock is not running.

Port A also serves the functions of various special features of the ATmega128A as listed on page 73.



### 2.3.4 Port B (PB7:PB0)

Port B is an 8-bit bi-directional I/O port with internal pull-up resistors (selected for each bit). The Port B output buffers have symmetrical drive characteristics with both high sink and source capability. As inputs, Port B pins that are externally pulled low will source current if the pull-up resistors are activated. The Port B pins are tri-stated when a reset condition becomes active, even if the clock is not running.

Port B also serves the functions of various special features of the ATmega128A as listed on page 74.

### 2.3.5 Port C (PC7:PC0)

Port C is an 8-bit bi-directional I/O port with internal pull-up resistors (selected for each bit). The Port C output buffers have symmetrical drive characteristics with both high sink and source capability. As inputs, Port C pins that are externally pulled low will source current if the pull-up resistors are activated. The Port C pins are tri-stated when a reset condition becomes active, even if the clock is not running.

Port C also serves the functions of special features of the ATmega128A as listed on page 76. In ATmega103 compatibility mode, Port C is output only, and the port C pins are **not** tri-stated when a reset condition becomes active.

Note: The ATmega128A is by default shipped in ATmega103 compatibility mode. Thus, if the parts are not programmed before they are put on the PCB, PORTC will be output during first power up, and until the ATmega103 compatibility mode is disabled.

### 2.3.6 Port D (PD7:PD0)

Port D is an 8-bit bi-directional I/O port with internal pull-up resistors (selected for each bit). The Port D output buffers have symmetrical drive characteristics with both high sink and source capability. As inputs, Port D pins that are externally pulled low will source current if the pull-up resistors are activated. The Port D pins are tri-stated when a reset condition becomes active, even if the clock is not running.

Port D also serves the functions of various special features of the ATmega128A as listed on page 78.

## 2.3.7 Port E (PE7:PE0)

Port E is an 8-bit bi-directional I/O port with internal pull-up resistors (selected for each bit). The Port E output buffers have symmetrical drive characteristics with both high sink and source capability. As inputs, Port E pins that are externally pulled low will source current if the pull-up resistors are activated. The Port E pins are tri-stated when a reset condition becomes active, even if the clock is not running.

Port E also serves the functions of various special features of the ATmega128A as listed on page 81.

### 2.3.8 Port F (PF7:PF0)

Port F serves as the analog inputs to the A/D Converter.

Port F also serves as an 8-bit bi-directional I/O port, if the A/D Converter is not used. Port pins can provide internal pull-up resistors (selected for each bit). The Port F output buffers have symmetrical drive characteristics with both high sink and source capability. As inputs, Port F pins that are externally pulled low will source current if the pull-up resistors are activated. The Port F pins are tri-stated when a reset condition becomes active, even if the clock is not running. If the



JTAG interface is enabled, the pull-up resistors on pins PF7(TDI), PF5(TMS), and PF4(TCK) will be activated even if a Reset occurs.

The TDO pin is tri-stated unless TAP states that shift out data are entered.

Port F also serves the functions of the JTAG interface.

In ATmega103 compatibility mode, Port F is an input Port only.

## 2.3.9 Port G (PG4:PG0)

Port G is a 5-bit bi-directional I/O port with internal pull-up resistors (selected for each bit). The Port G output buffers have symmetrical drive characteristics with both high sink and source capability. As inputs, Port G pins that are externally pulled low will source current if the pull-up resistors are activated. The Port G pins are tri-stated when a reset condition becomes active, even if the clock is not running.

Port G also serves the functions of various special features.

The port G pins are tri-stated when a reset condition becomes active, even if the clock is not running.

In ATmega103 compatibility mode, these pins only serves as strobes signals to the external memory as well as input to the 32 kHz Oscillator, and the pins are initialized to PG0 = 1, PG1 = 1, and PG2 = 0 asynchronously when a reset condition becomes active, even if the clock is not running. PG3 and PG4 are oscillator pins.

### 2.3.10 **RESET**

Reset input. A low level on this pin for longer than the minimum pulse length will generate a reset, even if the clock is not running. The minimum pulse length is given in "System and Reset Characteristics" on page 324. Shorter pulses are not guaranteed to generate a reset.

### 2.3.11 XTAL1

Input to the inverting Oscillator amplifier and input to the internal clock operating circuit.

#### 2.3.12 XTAL2

Output from the inverting Oscillator amplifier.

### 2.3.13 AVCC

AVCC is the supply voltage pin for Port F and the A/D Converter. It should be externally connected to  $V_{CC}$ , even if the ADC is not used. If the ADC is used, it should be connected to  $V_{CC}$  through a low-pass filter.

#### 2.3.14 AREF

AREF is the analog reference pin for the A/D Converter.

#### 2.3.15 PEN

PEN is a programming enable pin for the SPI Serial Programming mode, and is internally pulled high . By holding this pin low during a Power-on Reset, the device will enter the SPI Serial Programming mode. PEN has no function during normal operation.



# 3. Resources

A comprehensive set of development tools, application notes, and datasheets are available for download on http://www.atmel.com/avr.

ATmega128A/L rev. A - M characterization is found in the ATmega128A Appendix B.

# 4. Data Retention

Reliability Qualification results show that the projected data retention failure rate is much less than 1 PPM over 20 years at 85°C or 100 years at 25°C.



# 5. Register Summary

| Address          | Name            | Bit 7  | Bit 6                                                                                                    | Bit 5          | Bit 4             | Bit 3             | Bit 2         | Bit 1              | Bit 0           | Page |
|------------------|-----------------|--------|----------------------------------------------------------------------------------------------------------|----------------|-------------------|-------------------|---------------|--------------------|-----------------|------|
| (\$FF)           | Reserved        | _      | _                                                                                                        | _              | _                 | _                 | _             | _                  | _               |      |
| (\$FF)           | Reserved        |        |                                                                                                          |                | _                 | _                 |               |                    | _               |      |
| (\$9E)           | Reserved        | _      | _                                                                                                        | _              | _                 | _                 | _             | _                  | _               |      |
| (\$9D)           | UCSR1C          | _      | UMSEL1                                                                                                   | UPM11          | UPM10             | USBS1             | UCSZ11        | UCSZ10             | UCPOL1          | 195  |
| (\$9C)           | UDR1            |        |                                                                                                          |                |                   | Data Register     |               |                    |                 | 192  |
| (\$9B)           | UCSR1A          | RXC1   | TXC1                                                                                                     | UDRE1          | FE1               | DOR1              | UPE1          | U2X1               | MPCM1           | 193  |
| (\$9A)           | UCSR1B          | RXCIE1 | TXCIE1                                                                                                   | UDRIE1         | RXEN1             | TXEN1             | UCSZ12        | RXB81              | TXB81           | 194  |
| (\$99)           | UBRR1L          |        | u .                                                                                                      |                |                   | Rate Register Lo  |               |                    |                 | 197  |
| (\$98)           | UBRR1H          | _      | _                                                                                                        | _              | -                 |                   |               | Rate Register High | ı               | 197  |
| (\$97)           | Reserved        | -      | -                                                                                                        | _              | -                 | _                 | -             | _                  | -               |      |
| (\$96)           | Reserved        | -      | -                                                                                                        | _              | -                 | _                 | -             | _                  | -               |      |
| (\$95)           | UCSR0C          | -      | UMSEL0                                                                                                   | UPM01          | UPM00             | USBS0             | UCSZ01        | UCSZ00             | UCPOL0          | 195  |
| (\$94)           | Reserved        | _      | _                                                                                                        | _              | _                 | _                 | _             | _                  | _               |      |
| (\$93)           | Reserved        | -      | -                                                                                                        | -              | -                 | -                 | -             | -                  | -               |      |
| (\$92)           | Reserved        | -      | -                                                                                                        | _              | -                 | -                 | _             | _                  | -               |      |
| (\$91)           | Reserved        | _      | -                                                                                                        | _              | -                 | _                 | -             | _                  | -               |      |
| (\$90)           | UBRR0H          | -      | -                                                                                                        | _              | -                 |                   | USART0 Baud I | Rate Register High | 1               | 197  |
| (\$8F)           | Reserved        | -      | -                                                                                                        | -              | -                 | -                 | -             | -                  | -               |      |
| (\$8E)           | Reserved        | -      | -                                                                                                        | _              | -                 | -                 | -             | -                  | -               |      |
| (\$8D)           | Reserved        | -      | -                                                                                                        | -              | -                 | -                 | -             | -                  | -               |      |
| (\$8C)           | TCCR3C          | FOC3A  | FOC3B                                                                                                    | FOC3C          | _                 | -                 | _             | -                  | _               | 138  |
| (\$8B)           | TCCR3A          | COM3A1 | COM3A0                                                                                                   | COM3B1         | COM3B0            | COM3C1            | COM3C0        | WGM31              | WGM30           | 134  |
| (\$8A)           | TCCR3B          | ICNC3  | ICES3                                                                                                    | _              | WGM33             | WGM32             | CS32          | CS31               | CS30            | 137  |
| (\$89)           | TCNT3H          |        |                                                                                                          |                |                   | unter Register Hi |               |                    |                 | 139  |
| (\$88)           | TCNT3L          |        | Timer/Counter3 – Counter Register Low Byte                                                               |                |                   |                   |               |                    | 139             |      |
| (\$87)           | OCR3AH          |        | Timer/Counter3 – Output Compare Register A High Byte                                                     |                |                   |                   |               |                    | 140             |      |
| (\$86)           | OCR3AL          |        | Timer/Counter3 – Output Compare Register A Low Byte                                                      |                |                   |                   |               |                    | 140             |      |
| (\$85)           | OCR3BH          |        | Timer/Counter3 – Output Compare Register B High Byte                                                     |                |                   |                   |               |                    | 140             |      |
| (\$84)           | OCR3BL          |        | Timer/Counter3 – Output Compare Register B Low Byte                                                      |                |                   |                   |               |                    | 140             |      |
| (\$83)           | OCR3CH          |        | Timer/Counter3 – Output Compare Register C High Byte                                                     |                |                   |                   |               |                    | 140             |      |
| (\$82)           | OCR3CL          |        | Timer/Counter3 – Output Compare Register C Low Byte                                                      |                |                   |                   |               |                    | 140             |      |
| (\$81)           | ICR3H           |        | Timer/Counter3 – Input Capture Register High Byte                                                        |                |                   |                   |               |                    | 141             |      |
| (\$80)           | ICR3L           |        | Timer/Counter3 – Input Capture Register Low Byte                                                         |                |                   |                   |               | 141                |                 |      |
| (\$7F)           | Reserved        | _      | _                                                                                                        | _              | _                 | _                 | _             | _                  | -               |      |
| (\$7E)           | Reserved        | -      | -                                                                                                        |                | -                 | -                 | -<br>TOJE0    | -                  | -               | 440  |
| (\$7D)<br>(\$7C) | ETIMSK<br>ETIFR | _      | _                                                                                                        | TICIE3<br>ICF3 | OCIE3A<br>OCF3A   | OCIE3B<br>OCF3B   | TOIE3<br>TOV3 | OCIE3C<br>OCF3C    | OCIE1C<br>OCF1C | 142  |
| (\$7B)           | Reserved        |        | _                                                                                                        | -<br>-         | - OCF3A           | —<br>—            | -             |                    | - OCF10         | 143  |
| (\$7A)           | TCCR1C          | FOC1A  | FOC1B                                                                                                    | FOC1C          | _                 | _                 |               |                    | _               | 138  |
| (\$79)           | OCR1CH          | TOCIA  | ТОСТВ                                                                                                    |                | unter1 – Output O |                   |               | _                  | _               | 140  |
| (\$78)           | OCR1CL          |        | Timer/Counter1 – Output Compare Register C High Byte Timer/Counter1 – Output Compare Register C Low Byte |                |                   |                   |               |                    | 140             |      |
| (\$77)           | Reserved        | _      | _                                                                                                        | –              | – Output C        | –                 | – Low Byte    | _                  | _               | 140  |
| (\$76)           | Reserved        | _      |                                                                                                          |                | _                 | _                 |               |                    | _               |      |
| (\$75)           | Reserved        | _      |                                                                                                          |                | _                 | _                 |               | _                  | _               |      |
| (\$74)           | TWCR            | TWINT  | TWEA                                                                                                     | TWSTA          | TWSTO             | TWWC              | TWEN          | _                  | TWIE            | 226  |
| (\$73)           | TWDR            |        |                                                                                                          |                |                   | terface Data Reg  |               |                    |                 | 228  |
| (\$72)           | TWAR            | TWA6   | TWA5                                                                                                     | TWA4           | TWA3              | TWA2              | TWA1          | TWA0               | TWGCE           | 229  |
| (\$71)           | TWSR            | TWS7   | TWS6                                                                                                     | TWS5           | TWS4              | TWS3              | -             | TWPS1              | TWPS0           | 228  |
| (\$70)           | TWBR            | 11.0.  |                                                                                                          |                |                   | rface Bit Rate Re |               |                    |                 | 226  |
| (\$6F)           | OSCCAL          |        |                                                                                                          |                |                   | ibration Register | <u> </u>      |                    |                 | 44   |
| (\$6E)           | Reserved        | _      | _                                                                                                        | _              | -                 | -                 | _             | _                  | _               |      |
| (\$6D)           | XMCRA           | -      | SRL2                                                                                                     | SRL1           | SRL0              | SRW01             | SRW00         | SRW11              |                 | 34   |
| (\$6C)           | XMCRB           | XMBK   | _                                                                                                        | _              | -                 | -                 | XMM2          | XMM1               | XMM0            | 35   |
| (\$6B)           | Reserved        | -      | -                                                                                                        | -              | -                 | -                 | -             | -                  | -               |      |
| (\$6A)           | EICRA           | ISC31  | ISC30                                                                                                    | ISC21          | ISC20             | ISC11             | ISC10         | ISC01              | ISC00           | 90   |
| (\$69)           | Reserved        | -      | -                                                                                                        | -              | -                 | -                 | -             | -                  | -               |      |
| (\$68)           | SPMCSR          | SPMIE  | RWWSB                                                                                                    | _              | RWWSRE            | BLBSET            | PGWRT         | PGERS              | SPMEN           | 289  |
| (\$67)           | Reserved        | _      | -                                                                                                        | _              | -                 | -                 | -             | _                  | _               |      |
| (\$66)           | Reserved        | -      | -                                                                                                        | -              | -                 | -                 | -             | -                  | _               |      |
| (\$65)           | PORTG           | _      | -                                                                                                        | _              | PORTG4            | PORTG3            | PORTG2        | PORTG1             | PORTG0          | 89   |
|                  |                 | _      | _                                                                                                        | _              | DDG4              | DDG3              | DDG2          | DDG1               | DDG0            | 89   |
| (\$64)           | DDRG            |        |                                                                                                          |                |                   |                   |               |                    |                 |      |



# 5. Register Summary (Continued)

| Address                    | Name            | Bit 7         | Bit 6                                                | Bit 5         | Bit 4             | Bit 3                  | Bit 2         | Bit 1             | Bit 0         | Page              |
|----------------------------|-----------------|---------------|------------------------------------------------------|---------------|-------------------|------------------------|---------------|-------------------|---------------|-------------------|
| (\$62)                     | PORTF           | PORTF7        | PORTF6                                               | PORTF5        | PORTF4            | PORTF3                 | PORTF2        | PORTF1            | PORTF0        | 89                |
| (\$61)                     | DDRF            | DDF7          | DDF6                                                 | DDF5          | DDF4              | DDF3                   | DDF2          | DDF1              | DDF0          | 89                |
| (\$60)                     | Reserved        | _             | -                                                    | -             | -                 | -                      | -             | _                 | _             |                   |
| \$3F (\$5F)                | SREG            | I             | Т                                                    | Н             | S                 | V                      | N             | Z                 | С             | 10                |
| \$3E (\$5E)                | SPH             | SP15          | SP14                                                 | SP13          | SP12              | SP11                   | SP10          | SP9               | SP8           | 13                |
| \$3D (\$5D)                | SPL             | SP7           | SP6                                                  | SP5           | SP4               | SP3                    | SP2           | SP1               | SP0           | 13                |
| \$3C (\$5C)                | XDIV            | XDIVEN        | XDIV6                                                | XDIV5         | XDIV4             | XDIV3                  | XDIV2         | XDIV1             | XDIV0         | 38                |
| \$3B (\$5B)                | RAMPZ           | -             | -                                                    | _             | -                 | -                      | _             | -                 | RAMPZ0        | 14                |
| \$3A (\$5A)                | EICRB           | ISC71         | ISC70                                                | ISC61         | ISC60             | ISC51                  | ISC50         | ISC41             | ISC40         | 91                |
| \$39 (\$59)                | EIMSK           | INT7          | INT6                                                 | INT5          | INT4              | INT3                   | INT2          | INT1              | INT0          | 92                |
| \$38 (\$58)                | EIFR            | INTF7         | INTF6                                                | INTF5         | INTF4             | INTF3                  | INTF          | INTF1             | INTF0         | 92                |
| \$37 (\$57)                | TIMSK           | OCIE2         | TOIE2                                                | TICIE1        | OCIE1A            | OCIE1B                 | TOIE1         | OCIE0             | TOIE0         | 110, 141, 162     |
| \$36 (\$56)                | TIFR            | OCF2          | TOV2                                                 | ICF1          | OCF1A             | OCF1B                  | TOV1          | OCF0              | TOV0          | 110, 143, 162     |
| \$35 (\$55)                | MCUCR           | SRE<br>JTD    | SRW10                                                | SE<br>-       | SM1               | SM0                    | SM2           | IVSEL             | IVCE          | 33, 50, 63        |
| \$34 (\$54)<br>\$33 (\$53) | MCUCSR<br>TCCR0 | FOC0          | WGM00                                                | COM01         | JTRF<br>COM00     | WDRF<br>WGM01          | BORF<br>CS02  | EXTRF<br>CS01     | PORF<br>CS00  | 56, 257<br>106    |
| \$32 (\$52)                | TCNT0           | FOCU          | VVGIVIOU                                             | COMO          |                   | unter0 (8 Bit)         | 0302          | C301              | C300          | 109               |
| \$32 (\$52)                | OCR0            |               |                                                      | Ti            | mer/Counter0 Ou   | . ,                    | nietor        |                   |               | 109               |
| \$30 (\$50)                | ASSR            | _             | _                                                    | l –           |                   | AS0                    | TCN0UB        | OCR0UB            | TCR0UB        | 109               |
| \$2F (\$4F)                | TCCR1A          | COM1A1        | COM1A0                                               | COM1B1        | COM1B0            | COM1C1                 | COM1C0        | WGM11             | WGM10         | 134               |
| \$2E (\$4E)                | TCCR1B          | ICNC1         | ICES1                                                | -             | WGM13             | WGM12                  | CS12          | CS11              | CS10          | 137               |
| \$2D (\$4D)                | TCNT1H          |               |                                                      | Time          | er/Counter1 – Co  |                        |               |                   |               | 139               |
| \$2C (\$4C)                | TCNT1L          |               |                                                      |               | er/Counter1 – Co  |                        |               |                   |               | 139               |
| \$2B (\$4B)                | OCR1AH          |               |                                                      | Timer/Co      | unter1 – Output C | Compare Register       | A High Byte   |                   |               | 139               |
| \$2A (\$4A)                | OCR1AL          |               |                                                      | Timer/Co      | unter1 – Output ( | Compare Register       | A Low Byte    |                   |               | 139               |
| \$29 (\$49)                | OCR1BH          |               | Timer/Counter1 – Output Compare Register B High Byte |               |                   |                        |               |                   | 139           |                   |
| \$28 (\$48)                | OCR1BL          |               | Timer/Counter1 – Output Compare Register B Low Byte  |               |                   |                        |               |                   | 139           |                   |
| \$27 (\$47)                | ICR1H           |               | Timer/Counter1 – Input Capture Register High Byte    |               |                   |                        |               |                   | 140           |                   |
| \$26 (\$46)                | ICR1L           |               |                                                      | Timer/0       | Counter1 – Input  | Capture Register       | Low Byte      |                   |               | 140               |
| \$25 (\$45)                | TCCR2           | FOC2          | WGM20                                                | COM21         | COM20             | WGM21                  | CS22          | CS21              | CS20          | 159               |
| \$24 (\$44)                | TCNT2           |               |                                                      |               | Timer/Co          | unter2 (8 Bit)         |               |                   |               | 161               |
| \$23 (\$43)                | OCR2            |               | 1                                                    |               | mer/Counter2 Ou   |                        |               |                   | 1             | 162               |
| \$22 (\$42)                | OCDR            | IDRD/OCDR7    | OCDR6                                                | OCDR5         | OCDR4             | OCDR3                  | OCDR2         | OCDR1             | OCDR0         | 276               |
| \$21 (\$41)                | WDTCR           | -             | -                                                    | _             | WDCE              | WDE                    | WDP2          | WDP1              | WDP0          | 57                |
| \$20 (\$40)                | SFIOR           | TSM           | -                                                    | _             | -                 | ACME                   | PUD           | PSR0              | PSR321        | 86, 111, 146, 231 |
| \$1F (\$3F)                | EEARH           | _             | _                                                    | _             |                   | Desister Law D         |               | ess Register High | l             | 30<br>30          |
| \$1E (\$3E)<br>\$1D (\$3D) | EEARL<br>EEDR   |               |                                                      |               | EEPROM Addres     |                        | yte           |                   |               | 30                |
| \$1D (\$3D)<br>\$1C (\$3C) | EECR            | _             | _                                                    | _             | EEFROWI           | Data Register<br>EERIE | EEMWE         | EEWE              | EERE          | 30                |
| \$1B (\$3B)                | PORTA           | PORTA7        | PORTA6                                               | PORTA5        | PORTA4            | PORTA3                 | PORTA2        | PORTA1            | PORTA0        | 87                |
| \$1A (\$3A)                | DDRA            | DDA7          | DDA6                                                 | DDA5          | DDA4              | DDA3                   | DDA2          | DDA1              | DDA0          | 87                |
| \$19 (\$39)                | PINA            | PINA7         | PINA6                                                | PINA5         | PINA4             | PINA3                  | PINA2         | PINA1             | PINA0         | 87                |
| \$18 (\$38)                | PORTB           | PORTB7        | PORTB6                                               | PORTB5        | PORTB4            | PORTB3                 | PORTB2        | PORTB1            | PORTB0        | 87                |
| \$17 (\$37)                | DDRB            | DDB7          | DDB6                                                 | DDB5          | DDB4              | DDB3                   | DDB2          | DDB1              | DDB0          | 87                |
| \$16 (\$36)                | PINB            | PINB7         | PINB6                                                | PINB5         | PINB4             | PINB3                  | PINB2         | PINB1             | PINB0         | 87                |
| \$15 (\$35)                | PORTC           | PORTC7        | PORTC6                                               | PORTC5        | PORTC4            | PORTC3                 | PORTC2        | PORTC1            | PORTC0        | 87                |
| \$14 (\$34)                | DDRC            | DDC7          | DDC6                                                 | DDC5          | DDC4              | DDC3                   | DDC2          | DDC1              | DDC0          | 87                |
| \$13 (\$33)                | PINC            | PINC7         | PINC6                                                | PINC5         | PINC4             | PINC3                  | PINC2         | PINC1             | PINC0         | 88                |
| \$12 (\$32)                | PORTD           | PORTD7        | PORTD6                                               | PORTD5        | PORTD4            | PORTD3                 | PORTD2        | PORTD1            | PORTD0        | 88                |
| \$11 (\$31)                | DDRD            | DDD7          | DDD6                                                 | DDD5          | DDD4              | DDD3                   | DDD2          | DDD1              | DDD0          | 88                |
| \$10 (\$30)                | PIND            | PIND7         | PIND6                                                | PIND5         | PIND4             | PIND3                  | PIND2         | PIND1             | PIND0         | 88                |
| \$0F (\$2F)                | SPDR            |               | 1                                                    |               | SPI Da            | ta Register            |               |                   | 1             | 173               |
| \$0E (\$2E)                | SPSR            | SPIF          | WCOL                                                 | _             | -                 | -                      | -             | -                 | SPI2X         | 173               |
| \$0D (\$2D)                | SPCR            | SPIE          | SPE                                                  | DORD          | MSTR              | CPOL                   | CPHA          | SPR1              | SPR0          | 171               |
| \$0C (\$2C)                | UDR0            | _,            |                                                      | I=            | 1                 | Data Register          |               |                   | I             | 192               |
| \$0B (\$2B)                | UCSR0A          | RXC0          | TXC0                                                 | UDRE0         | FE0               | DOR0                   | UPE0          | U2X0              | MPCM0         | 193               |
| \$0A (\$2A)                | UCSR0B          | RXCIE0        | TXCIE0                                               | UDRIE0        | RXEN0             | TXEN0                  | UCSZ02        | RXB80             | TXB80         | 194               |
| \$09 (\$29)                | UBRR0L          | 400           | 4000                                                 | 400           |                   | Rate Register Lo       |               | 40104             | 40100         | 197               |
| \$08 (\$28)                | ACSR            | ACD<br>DEEC1  | ACBG                                                 | ACO           | ACI               | ACIE                   | ACIC          | ACIS1             | ACIS0         | 231               |
| \$07 (\$27)<br>\$06 (\$26) | ADMUX<br>ADCSRA | REFS1<br>ADEN | REFS0<br>ADSC                                        | ADLAR<br>ADFR | MUX4<br>ADIF      | MUX3<br>ADIE           | MUX2<br>ADPS2 | MUX1<br>ADPS1     | MUX0<br>ADPS0 | 245<br>247        |
| \$06 (\$26)<br>\$05 (\$25) | ADCSHA          | ADEN          | ADSC                                                 | ADER          | i e               | egister High Byte      | ADFOZ         | ADEST             | ADFOU         | 247               |
| \$05 (\$25)                | ADCH            |               |                                                      |               |                   | egister High Byte      |               |                   |               | 248               |
| \$03 (\$23)                | PORTE           | PORTE7        | PORTE6                                               | PORTE5        | PORTE4            | PORTE3                 | PORTE2        | PORTE1            | PORTE0        | 88                |
| ΨΟΟ (ΨΕΟ)                  |                 |               | . 0.1120                                             | . 5.1125      |                   | . 0.1120               |               |                   |               |                   |



# 5. Register Summary (Continued)

| Address     | Name | Bit 7 | Bit 6 | Bit 5 | Bit 4 | Bit 3 | Bit 2 | Bit 1 | Bit 0 | Page |
|-------------|------|-------|-------|-------|-------|-------|-------|-------|-------|------|
| \$02 (\$22) | DDRE | DDE7  | DDE6  | DDE5  | DDE4  | DDE3  | DDE2  | DDE1  | DDE0  | 88   |
| \$01 (\$21) | PINE | PINE7 | PINE6 | PINE5 | PINE4 | PINE3 | PINE2 | PINE1 | PINE0 | 88   |
| \$00 (\$20) | PINF | PINF7 | PINF6 | PINF5 | PINF4 | PINF3 | PINF2 | PINF1 | PINF0 | 89   |

Notes: 1. For compatibility with future devices, reserved bits should be written to zero if accessed. Reserved I/O memory addresses should never be written.

2. Some of the status flags are cleared by writing a logical one to them. Note that the CBI and SBI instructions will operate on all bits in the I/O register, writing a one back into any flag read as set, thus clearing the flag. The CBI and SBI instructions work with registers \$00 to \$1F only.



# 6. Instruction Set Summary

| Mnemonics                     | Operands           | Description                                                                                                                      | Operation                                                                                                                                                                                                                                                                                                      | Flags                | #Clocks                  |
|-------------------------------|--------------------|----------------------------------------------------------------------------------------------------------------------------------|----------------------------------------------------------------------------------------------------------------------------------------------------------------------------------------------------------------------------------------------------------------------------------------------------------------|----------------------|--------------------------|
| ARITHMETIC AND                | LOGIC INSTRUCTIONS | S                                                                                                                                |                                                                                                                                                                                                                                                                                                                |                      |                          |
| ADD                           | Rd, Rr             | Add two Registers                                                                                                                | Rd ← Rd + Rr                                                                                                                                                                                                                                                                                                   | Z,C,N,V,H            | 1                        |
| ADC                           | Rd, Rr             | Add with Carry two Registers                                                                                                     | $Rd \leftarrow Rd + Rr + C$                                                                                                                                                                                                                                                                                    | Z,C,N,V,H            | 1                        |
| ADIW                          | Rdl,K              | Add Immediate to Word                                                                                                            | Rdh:Rdl ← Rdh:Rdl + K                                                                                                                                                                                                                                                                                          | Z,C,N,V,S            | 2                        |
| SUB                           | Rd, Rr             | Subtract two Registers                                                                                                           | $Rd \leftarrow Rd - Rr$                                                                                                                                                                                                                                                                                        | Z,C,N,V,H            | 1                        |
| SUBI                          | Rd, K              | Subtract Constant from Register                                                                                                  | $Rd \leftarrow Rd - K$                                                                                                                                                                                                                                                                                         | Z,C,N,V,H            | 1                        |
| SBC                           | Rd, Rr             | Subtract with Carry two Registers                                                                                                | $Rd \leftarrow Rd - Rr - C$                                                                                                                                                                                                                                                                                    | Z,C,N,V,H            | 1                        |
| SBCI                          | Rd, K              | Subtract with Carry Constant from Reg.                                                                                           | Rd ← Rd - K - C                                                                                                                                                                                                                                                                                                | Z,C,N,V,H            | 1                        |
| SBIW                          | Rdl,K              | Subtract Immediate from Word                                                                                                     | Rdh:Rdl ← Rdh:Rdl - K                                                                                                                                                                                                                                                                                          | Z,C,N,V,S            | 2                        |
| AND                           | Rd, Rr             | Logical AND Registers                                                                                                            | Rd ← Rd • Rr                                                                                                                                                                                                                                                                                                   | Z,N,V                | 1                        |
| ANDI                          | Rd, K              | Logical AND Register and Constant                                                                                                | $Rd \leftarrow Rd \bullet K$                                                                                                                                                                                                                                                                                   | Z,N,V                | 1                        |
| OR                            | Rd, Rr             | Logical OR Registers                                                                                                             | $Rd \leftarrow Rd v Rr$                                                                                                                                                                                                                                                                                        | Z,N,V                | 1                        |
| ORI                           | Rd, K              | Logical OR Register and Constant                                                                                                 | $Rd \leftarrow Rd v K$                                                                                                                                                                                                                                                                                         | Z,N,V                | 1                        |
| EOR                           | Rd, Rr             | Exclusive OR Registers                                                                                                           | $Rd \leftarrow Rd \oplus Rr$                                                                                                                                                                                                                                                                                   | Z,N,V                | 1                        |
| COM                           | Rd                 | One's Complement                                                                                                                 | Rd ← \$FF – Rd                                                                                                                                                                                                                                                                                                 | Z,C,N,V              | 1                        |
| NEG                           | Rd                 | Two's Complement                                                                                                                 | Rd ← \$00 – Rd                                                                                                                                                                                                                                                                                                 | Z,C,N,V,H            | 1                        |
| SBR                           | Rd,K               | Set Bit(s) in Register                                                                                                           | $Rd \leftarrow Rd v K$                                                                                                                                                                                                                                                                                         | Z,N,V                | 1                        |
| CBR                           | Rd,K               | Clear Bit(s) in Register                                                                                                         | Rd ← Rd • (\$FF - K)                                                                                                                                                                                                                                                                                           | Z,N,V                | 1                        |
| INC                           | Rd                 | Increment                                                                                                                        | Rd ← Rd + 1                                                                                                                                                                                                                                                                                                    | Z,N,V                | 1                        |
| DEC                           | Rd                 | Decrement                                                                                                                        | Rd ← Rd – 1                                                                                                                                                                                                                                                                                                    | Z,N,V                | 1                        |
| TST                           | Rd                 | Test for Zero or Minus                                                                                                           | $Rd \leftarrow Rd \bullet Rd$                                                                                                                                                                                                                                                                                  | Z,N,V                | 1                        |
| CLR                           | Rd                 | Clear Register                                                                                                                   | $Rd \leftarrow Rd \oplus Rd$                                                                                                                                                                                                                                                                                   | Z,N,V                | 1                        |
| SER                           | Rd                 | Set Register                                                                                                                     | Rd ← \$FF                                                                                                                                                                                                                                                                                                      | None                 | 1                        |
| MUL                           | Rd, Rr             | Multiply Unsigned                                                                                                                | $R1:R0 \leftarrow Rd \times Rr$                                                                                                                                                                                                                                                                                | Z,C                  | 2                        |
| MULS                          | Rd, Rr             | Multiply Signed                                                                                                                  | R1:R0 ← Rd x Rr                                                                                                                                                                                                                                                                                                | Z,C                  | 2                        |
| MULSU                         | Rd, Rr             | Multiply Signed with Unsigned                                                                                                    | $R1:R0 \leftarrow Rd \times Rr$                                                                                                                                                                                                                                                                                | Z,C                  | 2                        |
| FMUL                          | Rd, Rr             | Fractional Multiply Unsigned                                                                                                     | R1:R0 ← (Rd x Rr) << 1                                                                                                                                                                                                                                                                                         | Z,C                  | 2                        |
| FMULS                         | Rd, Rr             | Fractional Multiply Signed                                                                                                       | R1:R0 ← (Rd x Rr) << 1                                                                                                                                                                                                                                                                                         | Z,C                  | 2                        |
| FMULSU                        | Rd, Rr             | Fractional Multiply Signed with Unsigned                                                                                         | R1:R0 ← (Rd x Rr) << 1                                                                                                                                                                                                                                                                                         | Z,C                  | 2                        |
| BRANCH INSTRUC                |                    | l a constant                                                                                                                     | I no. no. 1                                                                                                                                                                                                                                                                                                    | T., 1                |                          |
| RJMP                          | k                  | Relative Jump                                                                                                                    | PC ← PC + k + 1                                                                                                                                                                                                                                                                                                | None                 | 2                        |
| IJMP                          | 1.                 | Indirect Jump to (Z)                                                                                                             | PC ← Z                                                                                                                                                                                                                                                                                                         | None                 | 2                        |
| JMP                           | k<br>k             | Direct Jump                                                                                                                      | PC ← k                                                                                                                                                                                                                                                                                                         | None                 | 3                        |
| RCALL<br>ICALL                | K                  | Relative Subroutine Call                                                                                                         | PC ← PC + k + 1                                                                                                                                                                                                                                                                                                | None<br>None         | 3                        |
| CALL                          | k                  | Indirect Call to (Z)  Direct Subroutine Call                                                                                     | PC ← Z<br>PC ← k                                                                                                                                                                                                                                                                                               | None                 | 4                        |
| RET                           | K                  | Subroutine Return                                                                                                                | PC ← STACK                                                                                                                                                                                                                                                                                                     | None                 | 4                        |
| RETI                          |                    | Interrupt Return                                                                                                                 | PC ← STACK                                                                                                                                                                                                                                                                                                     | ı                    | 4                        |
| CPSE                          | Rd,Rr              | Compare, Skip if Equal                                                                                                           | if (Rd = Rr) PC ← PC + 2 or 3                                                                                                                                                                                                                                                                                  | None                 | 1/2/3                    |
| CP                            | Rd,Rr              | Compare  Compare                                                                                                                 | Rd – Rr                                                                                                                                                                                                                                                                                                        | Z, N,V,C,H           | 1                        |
| CPC                           | Rd,Rr              | Compare with Carry                                                                                                               | Rd – Rr – C                                                                                                                                                                                                                                                                                                    | Z, N,V,C,H           | <u> </u>                 |
| CPI                           | Rd,K               | Compare Register with Immediate                                                                                                  | Rd – K                                                                                                                                                                                                                                                                                                         | Z, N,V,C,H           | 1                        |
| SBRC                          | Rr, b              | Skip if Bit in Register Cleared                                                                                                  | if $(Rr(b)=0) PC \leftarrow PC + 2 \text{ or } 3$                                                                                                                                                                                                                                                              | None                 | 1/2/3                    |
| SBRS                          | Rr, b              | Skip if Bit in Register is Set                                                                                                   | if (Rr(b)=1) PC $\leftarrow$ PC + 2 or 3                                                                                                                                                                                                                                                                       | None                 | 1/2/3                    |
| SBIC                          | P, b               | Skip if Bit in I/O Register Cleared                                                                                              | if $(P(b)=0)$ PC $\leftarrow$ PC + 2 or 3                                                                                                                                                                                                                                                                      | None                 | 1/2/3                    |
| SBIS                          | P, b               | Skip if Bit in I/O Register is Set                                                                                               | if $(P(b)=1)$ PC $\leftarrow$ PC + 2 or 3                                                                                                                                                                                                                                                                      | None                 | 1/2/3                    |
| BRBS                          | s, k               | Branch if Status Flag Set                                                                                                        | if (SREG(s) = 1) then PC←PC+k + 1                                                                                                                                                                                                                                                                              | None                 | 1/2                      |
| BRBC                          | s, k               | Branch if Status Flag Cleared                                                                                                    | if (SREG(s) = 0) then PC←PC+k + 1                                                                                                                                                                                                                                                                              | None                 | 1/2                      |
| BREQ                          | k                  | Branch if Equal                                                                                                                  | if (Z = 1) then PC ← PC + k + 1                                                                                                                                                                                                                                                                                | None                 | 1/2                      |
| BRNE                          | k                  | Branch if Not Equal                                                                                                              | if (Z = 0) then PC ← PC + k + 1                                                                                                                                                                                                                                                                                | None                 | 1/2                      |
| BRCS                          | k                  | Branch if Carry Set                                                                                                              | if (C = 1) then PC ← PC + k + 1                                                                                                                                                                                                                                                                                | None                 | 1/2                      |
| BRCC                          | k                  | Branch if Carry Cleared                                                                                                          | if (C = 0) then PC ← PC + k + 1                                                                                                                                                                                                                                                                                | None                 | 1/2                      |
| <del></del>                   | k                  | Branch if Same or Higher                                                                                                         | if (C = 0) then PC ← PC + k + 1                                                                                                                                                                                                                                                                                | None                 | 1/2                      |
| BRSH                          |                    | · · · · · · · · · · · · · · · · · · ·                                                                                            | if (C = 1) then PC ← PC + k + 1                                                                                                                                                                                                                                                                                | None                 | 1/2                      |
| BRSH<br>BRLO                  | k                  | Branch if Lower                                                                                                                  |                                                                                                                                                                                                                                                                                                                |                      |                          |
|                               | k<br>k             | Branch if Minus                                                                                                                  | if (N = 1) then PC ← PC + k + 1                                                                                                                                                                                                                                                                                | None                 | 1/2                      |
| BRLO                          |                    |                                                                                                                                  |                                                                                                                                                                                                                                                                                                                | None<br>None         | 1/2                      |
| BRLO<br>BRMI                  | k                  | Branch if Minus                                                                                                                  | if (N = 1) then PC ← PC + k + 1                                                                                                                                                                                                                                                                                |                      |                          |
| BRLO<br>BRMI<br>BRPL          | k<br>k             | Branch if Minus<br>Branch if Plus                                                                                                | if (N = 1) then PC $\leftarrow$ PC + k + 1<br>if (N = 0) then PC $\leftarrow$ PC + k + 1                                                                                                                                                                                                                       | None                 | 1/2                      |
| BRLO<br>BRMI<br>BRPL<br>BRGE  | k<br>k<br>k        | Branch if Minus Branch if Plus Branch if Greater or Equal, Signed                                                                | $\begin{split} &\text{if (N = 1) then PC} \leftarrow PC + k + 1 \\ &\text{if (N = 0) then PC} \leftarrow PC + k + 1 \\ &\text{if (N \oplus V = 0) then PC} \leftarrow PC + k + 1 \end{split}$                                                                                                                  | None<br>None         | 1/2<br>1/2               |
| BRLO BRMI BRPL BRGE BRLT      | k<br>k<br>k        | Branch if Minus Branch if Plus Branch if Greater or Equal, Signed Branch if Less Than Zero, Signed                               | $\begin{split} &\text{if (N = 1) then PC} \leftarrow PC + k + 1 \\ &\text{if (N = 0) then PC} \leftarrow PC + k + 1 \\ &\text{if (N \oplus V = 0) then PC} \leftarrow PC + k + 1 \\ &\text{if (N \oplus V = 1) then PC} \leftarrow PC + k + 1 \end{split}$                                                     | None<br>None<br>None | 1/2<br>1/2<br>1/2        |
| BRLO BRMI BRPL BRGE BRLT BRHS | k<br>k<br>k<br>k   | Branch if Minus Branch if Plus Branch if Greater or Equal, Signed Branch if Less Than Zero, Signed Branch if Half Carry Flag Set | $\begin{split} &\text{if (N = 1) then PC} \leftarrow PC + k + 1 \\ &\text{if (N = 0) then PC} \leftarrow PC + k + 1 \\ &\text{if (N \oplus V = 0) then PC} \leftarrow PC + k + 1 \\ &\text{if (N \oplus V = 1) then PC} \leftarrow PC + k + 1 \\ &\text{if (H = 1) then PC} \leftarrow PC + k + 1 \end{split}$ | None<br>None<br>None | 1/2<br>1/2<br>1/2<br>1/2 |



# 6. Instruction Set Summary (Continued)

| BRVS                | k                 | Branch if Overflow Flag is Set                            | if (V = 1) then PC ← PC + k + 1                                                              | None               | 1/2     |
|---------------------|-------------------|-----------------------------------------------------------|----------------------------------------------------------------------------------------------|--------------------|---------|
| BRVC                | k                 | Branch if Overflow Flag is Cleared                        | if $(V = 1)$ then $PC \leftarrow PC + k + 1$<br>if $(V = 0)$ then $PC \leftarrow PC + k + 1$ | None               | 1/2     |
| Mnemonics           | Operands          | Description                                               | Operation                                                                                    | Flags              | #Clocks |
| BRIE                | k                 | Branch if Interrupt Enabled                               | if (I = 1) then PC $\leftarrow$ PC + k + 1                                                   | None               | 1/2     |
| BRID                | k                 | Branch if Interrupt Disabled                              | if (I = 0) then PC $\leftarrow$ PC + k + 1                                                   | None               | 1/2     |
| DATA TRANSFER       | INSTRUCTIONS      |                                                           |                                                                                              |                    |         |
| MOV                 | Rd, Rr            | Move Between Registers                                    | $Rd \leftarrow Rr$                                                                           | None               | 1       |
| MOVW                | Rd, Rr            | Copy Register Word                                        | Rd+1:Rd ← Rr+1:Rr                                                                            | None               | 1       |
| LDI                 | Rd, K             | Load Immediate                                            | Rd ← K                                                                                       | None               | 1       |
| LD<br>LD            | Rd, X<br>Rd, X+   | Load Indirect Load Indirect and Post-Inc.                 | $Rd \leftarrow (X)$                                                                          | None               | 2       |
| LD                  | Rd, X+            | Load Indirect and Post-Inc.  Load Indirect and Pre-Dec.   | $Rd \leftarrow (X), X \leftarrow X + 1$ $X \leftarrow X - 1, Rd \leftarrow (X)$              | None<br>None       | 2       |
| LD                  | Rd, Y             | Load Indirect  Load Indirect                              | $Rd \leftarrow (Y)$                                                                          | None               | 2       |
| LD                  | Rd, Y+            | Load Indirect and Post-Inc.                               | $Rd \leftarrow (Y), Y \leftarrow Y + 1$                                                      | None               | 2       |
| LD                  | Rd, - Y           | Load Indirect and Pre-Dec.                                | $Y \leftarrow Y - 1$ , $Rd \leftarrow (Y)$                                                   | None               | 2       |
| LDD                 | Rd,Y+q            | Load Indirect with Displacement                           | $Rd \leftarrow (Y + q)$                                                                      | None               | 2       |
| LD                  | Rd, Z             | Load Indirect                                             | $Rd \leftarrow (Z)$                                                                          | None               | 2       |
| LD                  | Rd, Z+            | Load Indirect and Post-Inc.                               | $Rd \leftarrow (Z), Z \leftarrow Z+1$                                                        | None               | 2       |
| LD                  | Rd, -Z            | Load Indirect and Pre-Dec.                                | $Z \leftarrow Z - 1$ , Rd $\leftarrow$ (Z)                                                   | None               | 2       |
| LDD                 | Rd, Z+q           | Load Indirect with Displacement                           | $Rd \leftarrow (Z+q)$                                                                        | None               | 2       |
| LDS                 | Rd, k             | Load Direct from SRAM                                     | Rd ← (k)                                                                                     | None               | 2       |
| ST                  | X, Rr             | Store Indirect and Post Inc                               | (X) ← Rr                                                                                     | None               | 2       |
| ST                  | X+, Rr<br>- X, Rr | Store Indirect and Post-Inc.  Store Indirect and Pre-Dec. | $(X) \leftarrow Rr, X \leftarrow X + 1$<br>$X \leftarrow X - 1, (X) \leftarrow Rr$           | None<br>None       | 2       |
| ST                  | Y, Rr             | Store Indirect                                            | $(Y) \leftarrow Rr$                                                                          | None               | 2       |
| ST                  | Y+, Rr            | Store Indirect and Post-Inc.                              | $(Y) \leftarrow Rr, Y \leftarrow Y + 1$                                                      | None               | 2       |
| ST                  | - Y, Rr           | Store Indirect and Pre-Dec.                               | $Y \leftarrow Y - 1, (Y) \leftarrow Rr$                                                      | None               | 2       |
| STD                 | Y+q,Rr            | Store Indirect with Displacement                          | $(Y + q) \leftarrow Rr$                                                                      | None               | 2       |
| ST                  | Z, Rr             | Store Indirect                                            | (Z) ← Rr                                                                                     | None               | 2       |
| ST                  | Z+, Rr            | Store Indirect and Post-Inc.                              | $(Z) \leftarrow Rr, Z \leftarrow Z + 1$                                                      | None               | 2       |
| ST                  | -Z, Rr            | Store Indirect and Pre-Dec.                               | $Z \leftarrow Z - 1$ , $(Z) \leftarrow Rr$                                                   | None               | 2       |
| STD                 | Z+q,Rr            | Store Indirect with Displacement                          | (Z + q) ← Rr                                                                                 | None               | 2       |
| STS<br>LPM          | k, Rr             | Store Direct to SRAM  Load Program Memory                 | $(k) \leftarrow Rr$ $R0 \leftarrow (Z)$                                                      | None               | 3       |
| LPM                 | Rd, Z             | Load Program Memory                                       | $Rd \leftarrow (Z)$                                                                          | None<br>None       | 3       |
| LPM                 | Rd, Z+            | Load Program Memory and Post-Inc                          | $Rd \leftarrow (Z), Z \leftarrow Z+1$                                                        | None               | 3       |
| ELPM                | 110, 21           | Extended Load Program Memory                              | $R0 \leftarrow (RAMPZ:Z)$                                                                    | None               | 3       |
| ELPM                | Rd, Z             | Extended Load Program Memory                              | $Rd \leftarrow (RAMPZ:Z)$                                                                    | None               | 3       |
| ELPM                | Rd, Z+            | Extended Load Program Memory and Post-Inc                 | $Rd \leftarrow (RAMPZ:Z), RAMPZ:Z \leftarrow RAMPZ:Z+1$                                      | None               | 3       |
| SPM                 |                   | Store Program Memory                                      | (Z) ← R1:R0                                                                                  | None               | -       |
| IN                  | Rd, P             | In Port                                                   | $Rd \leftarrow P$                                                                            | None               | 1       |
| OUT                 | P, Rr             | Out Port                                                  | P ← Rr                                                                                       | None               | 1       |
| PUSH                | Rr                | Push Register on Stack                                    | STACK ← Rr                                                                                   | None               | 2       |
| POP BIT AND BIT-TES | Rd                | Pop Register from Stack                                   | Rd ← STACK                                                                                   | None               | 2       |
| SBI                 | P,b               | Set Bit in I/O Register                                   | I/O(P,b) ← 1                                                                                 | None               | 2       |
| CBI                 | P,b               | Clear Bit in I/O Register                                 | I/O(P,b) ← 0                                                                                 | None               | 2       |
| LSL                 | Rd                | Logical Shift Left                                        | $Rd(n+1) \leftarrow Rd(n), Rd(0) \leftarrow 0$                                               | Z,C,N,V            | 1       |
| LSR                 | Rd                | Logical Shift Right                                       | $Rd(n) \leftarrow Rd(n+1), Rd(7) \leftarrow 0$                                               | Z,C,N,V            | 1       |
| ROL                 | Rd                | Rotate Left Through Carry                                 | $Rd(0)\leftarrow C,Rd(n+1)\leftarrow Rd(n),C\leftarrow Rd(7)$                                | Z,C,N,V            | 1       |
| ROR                 | Rd                | Rotate Right Through Carry                                | $Rd(7)\leftarrow C,Rd(n)\leftarrow Rd(n+1),C\leftarrow Rd(0)$                                | Z,C,N,V            | 1       |
| ASR                 | Rd                | Arithmetic Shift Right                                    | $Rd(n) \leftarrow Rd(n+1), n=0:6$                                                            | Z,C,N,V            | 1       |
| SWAP                | Rd                | Swap Nibbles                                              | Rd(3:0)←Rd(7:4),Rd(7:4)←Rd(3:0)                                                              | None<br>CDEC(a)    | 1       |
| BSET<br>BCLR        | s                 | Flag Set Flag Clear                                       | $\begin{aligned} &SREG(s) \leftarrow 1 \\ &SREG(s) \leftarrow 0 \end{aligned}$               | SREG(s)<br>SREG(s) | 1       |
| BST                 | Rr, b             | Bit Store from Register to T                              | $T \leftarrow Rr(b)$                                                                         | T SHEG(S)          | 1       |
| BLD                 | Rd, b             | Bit load from T to Register                               | $Rd(b) \leftarrow T$                                                                         | None               | 1       |
| SEC                 |                   | Set Carry                                                 | C ← 1                                                                                        | C                  | 1       |
| CLC                 |                   | Clear Carry                                               | C ← 0                                                                                        | С                  | 1       |
| SEN                 |                   | Set Negative Flag                                         | N ← 1                                                                                        | N                  | 1       |
| CLN                 |                   | Clear Negative Flag                                       | N ← 0                                                                                        | N                  | 1       |
| SEZ                 |                   | Set Zero Flag                                             | Z ← 1                                                                                        | Z                  | 1       |
| CLZ                 |                   | Clear Zero Flag                                           | Z ← 0                                                                                        | Z                  | 1       |
| SEI                 | +                 | Global Interrupt Enable                                   | 1←1                                                                                          | 11.                | 1       |
| CLI                 |                   | Global Interrupt Disable                                  | 1 ← 0                                                                                        | I                  | 1       |



# 6. Instruction Set Summary (Continued)

| SES            |             | Set Signed Test Flag           | S ← 1                                    | S     | 1       |
|----------------|-------------|--------------------------------|------------------------------------------|-------|---------|
| CLS            |             | Clear Signed Test Flag         | S ← 0                                    | S     | 1       |
| Mnemonics      | Operands    | Description                    | Operation                                | Flags | #Clocks |
| SEV            |             | Set Twos Complement Overflow.  | V ← 1                                    | V     | 1       |
| CLV            |             | Clear Twos Complement Overflow | V ← 0                                    | V     | 1       |
| SET            |             | Set T in SREG                  | T ← 1                                    | T     | 1       |
| CLT            |             | Clear T in SREG                | T ← 0                                    | T     | 1       |
| SEH            |             | Set Half Carry Flag in SREG    | H ← 1                                    | Н     | 1       |
| CLH            |             | Clear Half Carry Flag in SREG  | H ← 0                                    | Н     | 1       |
| MCU CONTROL IN | NSTRUCTIONS |                                |                                          |       |         |
| NOP            |             | No Operation                   |                                          | None  | 1       |
| SLEEP          |             | Sleep                          | (see specific descr. for Sleep function) | None  | 1       |
| WDR            |             | Watchdog Reset                 | (see specific descr. for WDR/timer)      | None  | 1       |
| BREAK          |             | Break                          | For On-chip Debug Only                   | None  | N/A     |



# 7. Ordering Information

# 7.1 ATmega128A

| Speed (MHz) | Power Supply | Ordering Code <sup>(2)</sup> | Package <sup>(1)</sup> | Operation Range |  |
|-------------|--------------|------------------------------|------------------------|-----------------|--|
| 16          | 2.7 5.51/    | ATmega128A-16AU              | 64A                    | Industrial      |  |
| 16          | 2.7 - 5.5V   | ATmega128A-16MU              | 64M1                   | (-40°C to 85°C) |  |

Notes: 1. The device can also be supplied in wafer form. Please contact your local Atmel sales office for detailed ordering information and minimum quantities.

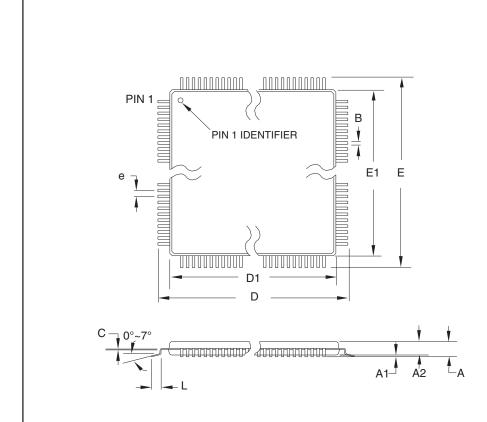
2. Pb-free packaging complies to the European Directive for Restriction of Hazardous Substances (RoHS directive). Also Halide free and fully Green.

| Package Type |                                                                              |  |  |  |  |
|--------------|------------------------------------------------------------------------------|--|--|--|--|
| 64A          | 64-lead, 14 x 14 x 1.0 mm, Thin Profile Plastic Quad Flat Package (TQFP)     |  |  |  |  |
| 64M1         | 64-pad, 9 x 9 x 1.0 mm, Quad Flat No-Lead/Micro Lead Frame Package (QFN/MLF) |  |  |  |  |



# 8. Packaging Information

# 8.1 64A



This package conforms to JEDEC reference MS-026, Variation AEB.
 Dimensions D1 and E1 do not include mold protrusion. Allowable protrusion is 0.25 mm per side. Dimensions D1 and E1 are maximum

plastic body size dimensions including mold mismatch.

TITLE

3. Lead coplanarity is 0.10 mm maximum.

# COMMON DIMENSIONS

(Unit of Measure = mm)

| SYMBOL | MIN   | NOM      | MAX   | NOTE   |
|--------|-------|----------|-------|--------|
| Α      | _     | _        | 1.20  |        |
| A1     | 0.05  | _        | 0.15  |        |
| A2     | 0.95  | 1.00     | 1.05  |        |
| D      | 15.75 | 16.00    | 16.25 |        |
| D1     | 13.90 | 14.00    | 14.10 | Note 2 |
| Е      | 15.75 | 16.00    | 16.25 |        |
| E1     | 13.90 | 14.00    | 14.10 | Note 2 |
| В      | 0.30  | _        | 0.45  |        |
| С      | 0.09  | _        | 0.20  |        |
| L      | 0.45  | _        | 0.75  |        |
| е      |       | 0.80 TYP |       |        |

#### o O O TVD

2325 Orchard Parkway San Jose, CA 95131

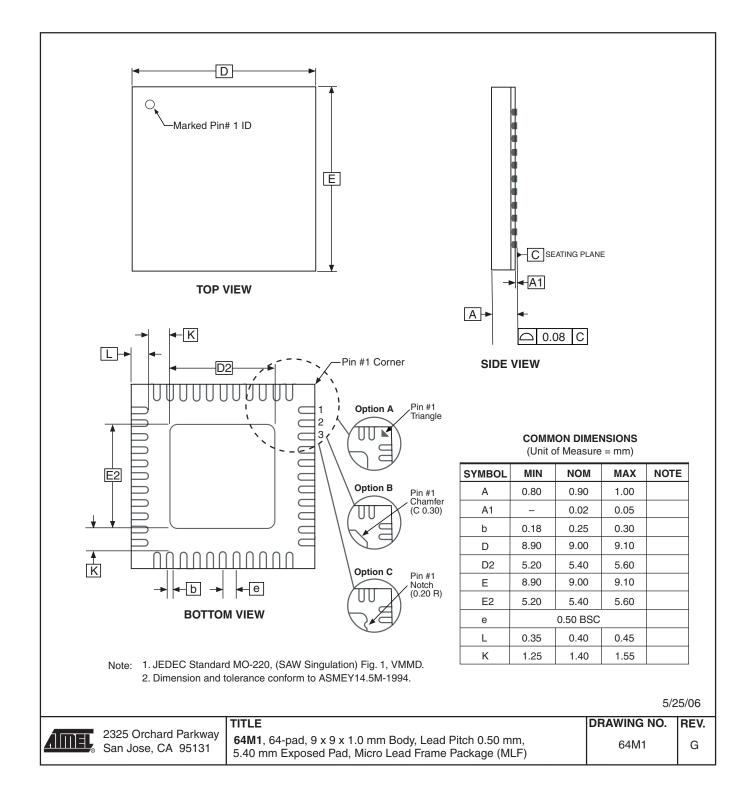
| <b>64A,</b> 64-lead, 14 x 14 mm Body Size, 1.0 mm Body Thickness, |
|-------------------------------------------------------------------|
| 0.8 mm Lead Pitch, Thin Profile Plastic Quad Flat Package (TQFP)  |

| DRAWING NO. | REV. |
|-------------|------|
| 64A         | В    |

10/5/2001



### 8.2 64M1





## 9. Errata

The revision letter in this section refers to the revision of the ATmega128A device.

## 9.1 ATmega128A Rev. U

- . Wrong value for Version in the JTAG Device Identification Register
- First Analog Comparator conversion may be delayed
- · Interrupts may be lost when writing the timer registers in the asynchronous timer
- Stabilizing time needed when changing XDIV Register
- Stabilizing time needed when changing OSCCAL Register
- IDCODE masks data from TDI input
- Reading EEPROM by using ST or STS to set EERE bit triggers unexpected interrupt request

### 1. First Analog Comparator conversion may be delayed

If the device is powered by a slow rising  $V_{CC}$ , the first Analog Comparator conversion will take longer than expected on some devices.

#### Problem Fix/Workaround

When the device has been powered or reset, disable then enable the Analog Comparator before the first conversion.

### 2. Interrupts may be lost when writing the timer registers in the asynchronous timer

The interrupt will be lost if a timer register that is synchronous timer clock is written when the asynchronous Timer/Counter register (TCNTx) is 0x00.

### Problem Fix/Workaround

Always check that the asynchronous Timer/Counter register neither have the value 0xFF nor 0x00 before writing to the asynchronous Timer Control Register (TCCRx), asynchronous Timer Counter Register (TCNTx), or asynchronous Output Compare Register (OCRx).

### 3. Stabilizing time needed when changing XDIV Register

After increasing the source clock frequency more than 2% with settings in the XDIV register, the device may execute some of the subsequent instructions incorrectly.

# **Problem Fix / Workaround**

The NOP instruction will always be executed correctly also right after a frequency change. Thus, the next 8 instructions after the change should be NOP instructions. To ensure this, follow this procedure:

- 1. Clear the I bit in the SREG Register.
- 2. Set the new pre-scaling factor in XDIV register.
- 3. Execute 8 NOP instructions
- 4. Set the I bit in SREG

This will ensure that all subsequent instructions will execute correctly.

### Assembly Code Example:

```
CLI ; clear global interrupt enable
OUT XDIV, temp ; set new prescale value
NOP ; no operation
NOP ; no operation
NOP ; no operation
```



```
NOP ; no operation

SEI ; set global interrupt enable
```

### 4. Stabilizing time needed when changing OSCCAL Register

After increasing the source clock frequency more than 2% with settings in the OSCCAL register, the device may execute some of the subsequent instructions incorrectly.

#### Problem Fix / Workaround

The behavior follows errata number 3., and the same Fix / Workaround is applicable on this errata.

### 5. IDCODE masks data from TDI input

The JTAG instruction IDCODE is not working correctly. Data to succeeding devices are replaced by all-ones during Update-DR.

### **Problem Fix / Workaround**

- If ATmega128A is the only device in the scan chain, the problem is not visible.
- Select the Device ID Register of the ATmega128A by issuing the IDCODE instruction or by entering the Test-Logic-Reset state of the TAP controller to read out the contents of its Device ID Register and possibly data from succeeding devices of the scan chain. Issue the BYPASS instruction to the ATmega128A while reading the Device ID Registers of preceding devices of the boundary scan chain.
- If the Device IDs of all devices in the boundary scan chain must be captured simultaneously, the ATmega128A must be the fist device in the chain.

## Reading EEPROM by using ST or STS to set EERE bit triggers unexpected interrupt request.

Reading EEPROM by using the ST or STS command to set the EERE bit in the EECR register triggers an unexpected EEPROM interrupt request.

### Problem Fix / Workaround

Always use OUT or SBI to set EERE in EECR.



# 10. Datasheet Revision History

Please note that the referring page numbers in this section are referred to this document. The referring revision in this section are referring to the document revision.

## 10.1 Rev. 8151D - 07/09

- 1. Updated "Errata" on page 376.
- 2. Updated the last page with Atmel's new addresses.

## 10.2 Rev. 8151C - 05/09

Updated "Errata" on page 375. ATmega128A Rev. U.

### 10.3 Rev. 8151B - 03/09

- 1. Updated view of "Typical Characteristics" on page 337 view.
- 2. Editorial updates.

### 10.4 Rev. 8151A-08/08

1. Initial revision. (Based on the ATmega128/L datasheet 2467R-AVR-06/08)

Changes done compared to the ATmega128/L datasheet 2467R-AVR-06/08:

- Updated "Stack Pointer" on page 13 description.
- "Power Management and Sleep Modes" on page 46 is reorganized.
- All Electrical characteristics is moved to "Electrical Characteristics" on page 321.
- Output Low Voltage ( $V_{OL}$ ) and Reset Pull-up Resistor ( $R_{RST}$ ) limits updated in "DC Characteristics" on page 321.
- Register descriptions are moved to sub sections at the end of each chapter.
- New graphs in "Typical Characteristics" on page 338.
- New "Ordering Information" on page 373.





### Headquarters

Atmel Corporation

2325 Orchard Parkway San Jose, CA 95131 USA

Tel: 1(408) 441-0311 Fax: 1(408) 487-2600

### International

Atmel Asia

Unit 1-5 & 16, 19/F BEA Tower, Millennium City 5 418 Kwun Tong Road Kwun Tong, Kowloon Hong Kong

Tel: (852) 2245-6100 Fax: (852) 2722-1369 Atmel Europe

Le Krebs 8, Rue Jean-Pierre Timbaud BP 309 78054 Saint-Quentin-en-

Yvelines Cedex France

Tel: (33) 1-30-60-70-00 Fax: (33) 1-30-60-71-11

Atmel Japan

9F, Tonetsu Shinkawa Bldg. 1-24-8 Shinkawa Chuo-ku, Tokyo 104-0033

Japan

Tel: (81) 3-3523-3551 Fax: (81) 3-3523-7581

#### **Product Contact**

Web Site

www.atmel.com

Technical Support

avr@atmel.com

Sales Contact

www.atmel.com/contacts

Literature Requests

www.atmel.com/literature

Disclaimer: The information in this document is provided in connection with Atmel products. No license, express or implied, by estoppel or otherwise, to any intellectual property right is granted by this document or in connection with the sale of Atmel products. EXCEPT AS SET FORTH IN ATMEL'S TERMS AND CONDITIONS OF SALE LOCATED ON ATMEL'S WEB SITE, ATMEL ASSUMES NO LIABILITY WHATSOEVER AND DISCLAIMS ANY EXPRESS, IMPLIED OR STATUTORY WARRANTY RELATING TO ITS PRODUCTS INCLUDING, BUT NOT LIMITED TO, THE IMPLIED WARRANTY OF MERCHANTABILITY, FITNESS FOR A PARTICULAR PURPOSE, OR NON-INFRINGEMENT. IN NO EVENT SHALL ATMEL BE LIABLE FOR ANY DIRECT, INDIRECT, CONSEQUENTIAL, PUNITIVE, SPECIAL OR INCIDENTAL DAMAGES (INCLUDING, WITHOUT LIMITATION, DAMAGES FOR LOSS OF PROFITS, BUSINESS INTERRUPTION, OR LOSS OF INFORMATION) ARISING OUT OF THE USE OR INABILITY TO USE THIS DOCUMENT, EVEN IF ATMEL HAS BEEN ADVISED OF THE POSSIBILITY OF SUCH DAMAGES. Atmel makes no representations or warranties with respect to the accuracy or completeness of the contents of this document and reserves the right to make changes to specifications and product descriptions at any time without notice. Atmel does not make any commitment to update the information contained herein. Unless specifically provided otherwise, Atmel products are not suitable for, and shall not be used in, automotive applications. Atmel's products are not intended, authorized, or warranted for use as components in applications intended to support or sustain life.

© 2009 Atmel Corporation. All rights reserved. Atmel logo and combinations thereof, AVR® and others are registered trademarks or trademarks of Atmel Corporation or its subsidiaries. Other terms and product names may be trademarks of others.